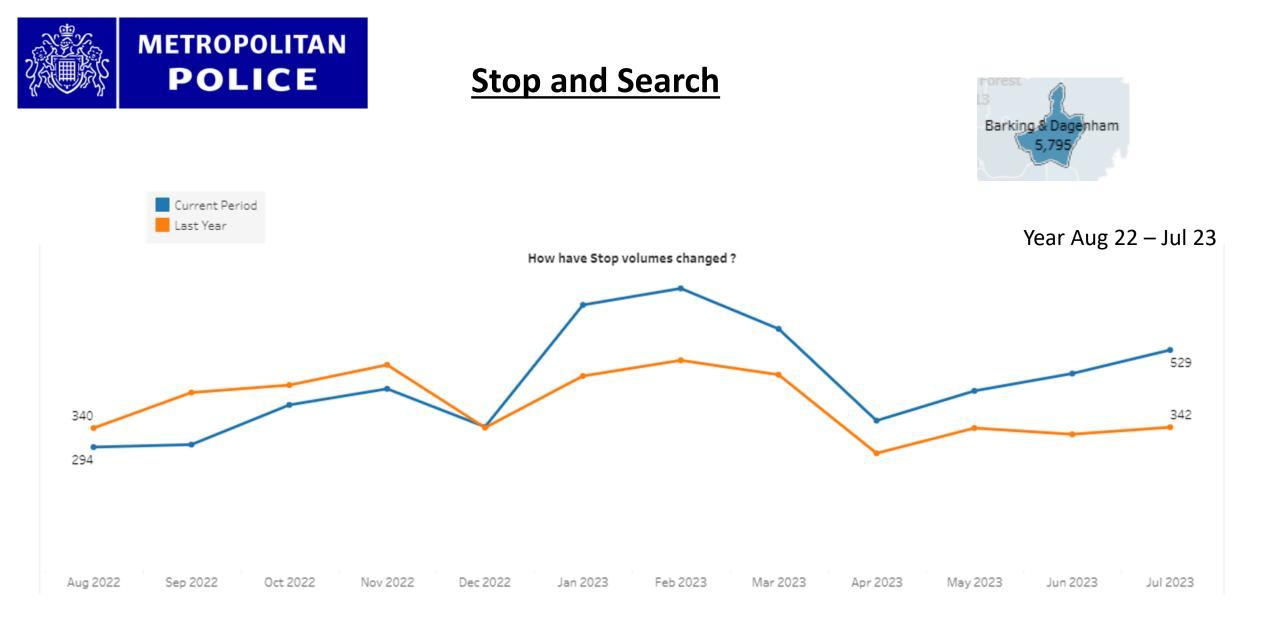


### Knife crime offences

		current 4 Weeks	Previous 4 weeks	% Change		Current FYTD	Previous FYTD	% Change	
	Knife Injury Offences	13	12	8.3%	↑	45	47	-4.3%	$\downarrow$
ł	KIV U25 (non DA) Victims	3	2	50.0%	↑	15	12	25.0%	↑

#### Positive outcome rate

Current 4 Weeks	Previous 4 Weeks	% Pts Change		Current FYTD	Previous FYTD	% Pts Change	
0.0%	8.3%	-8.3%	→	15.6%	14.9%	0.7%	





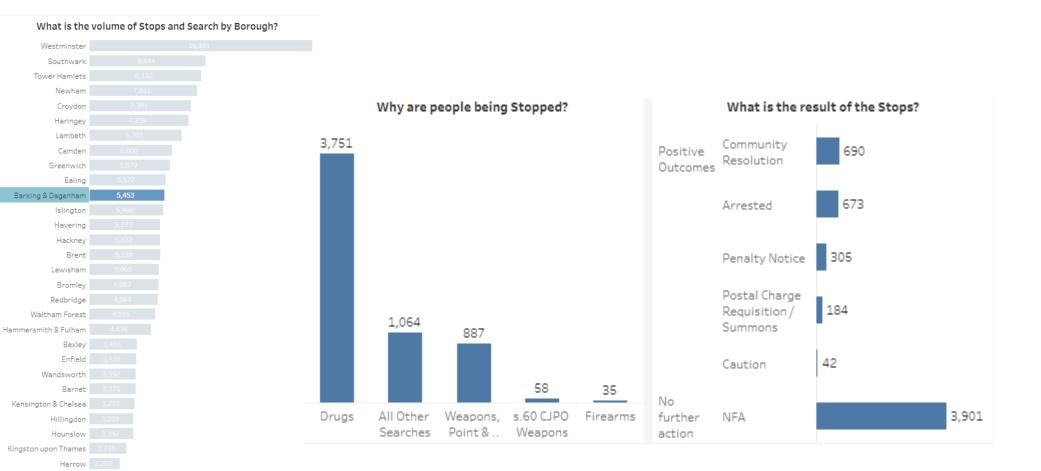
## METROPOLITAN POLICE

Merton 1,947 Sutton 1.798

Richmond upon Thames 387 Aviation Policing 245

### **Stop and Search**

#### Year Aug 23 – Jul 23





# METROPOLITAN POLICE

### **Stop and search**

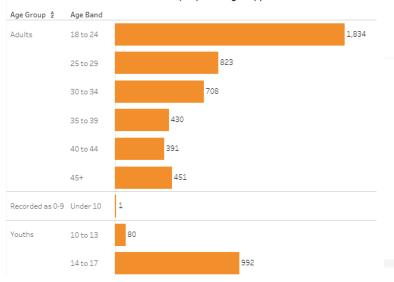
### Year Aug 22 – Jul 23

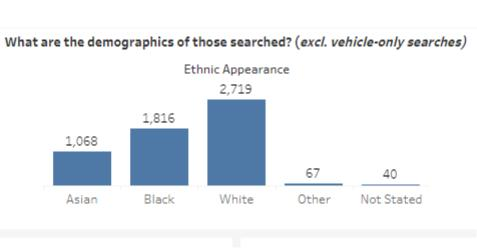
# 

5,229

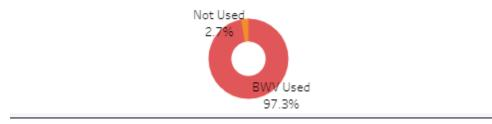
Are males searched more often?

How old are the people being stopped?





How often is Body Worn Video used?





# **Stop and Search**



An officer from the safer schools team offers a one day workshop centred around knife crime. This is a full day input and works in partnership with a charity and the London Ambulance Service who will also have an input on the day.

This workshop is designed for secondary school pupils, and is offered free to the schools to take up however this is subject to the interest of the school.

This workshop is designed to educate students around the topics which arise from carrying a knife and using a knife.

SNT conduct weapon sweeps and targeted patrols in hotspot areas which have been identified high in knife crime. Numerous tactics have been applied to hotspot areas including Plain clothes patrols – Targeting suspects involved in knife related crime High visibility patrols – Deter and disrupt those involved in knife related crime Operations at the train stations to disrupt those involved in knife crime related offences (Robbery)

Test purchasing is also being arranged to work with police cadets to disrupt the sale of knifes to children. Reducing the opportunity for children to get access to a knife.